

Sights & Sounds of Echocardiography

In the Heart of the Big Apple

September 10-13, 2015

Sonographer and Physician Credits! 22.75 CME Credits

REDUCED REGISTRATION RATES FOR SONOGRAPHERS AND FELLOWS IN TRAINING



Itzhak Kronzon, M.D., FESC, FACC, FAHA, FASE, FACP Bijoy K. Khandheria, M.D., FESC, FACP, FAHA, FACC, FASE Smadar Kort, M.D., FACC, FASE Roberto Lang, M.D., FASE, FACC, FAHA Muhamed Saric, M.D., PhD, FACC, FASE

NEW FOR 2015

Case based learning Workshop on myocardial mechanics, 3D RV

Jointly Provided By:

Stony Brook and MedMeetingsEtc, Ltd

In Cooperation With:

Aurora Cardiovascular Services, Milwaukee, WI Lenox Hills Hospital, New York, NY New York State Chapter of American College of Cardiology

Presented At:

Sheraton New York 811 7th Avenue 53rd Street New York, NY 10019 1-800-325-3535

Focus:

- Structural Heart Disease
- Myocardial Mechanics
- Advanced Heart Failure LVAD, Transplant
- Contrast Enhanced Imaging:
- 3D Imaging
- Pericardial Disease, Myocardial Disease

GENERAL INFORMATION

Program Overview

Sights and Sounds of Electrocardiography in the Heart of the Big Apple is a premier education venue for echocardiologists, sonographers, fellows in training and cardiologists in clinical practice. The program is being redesigned yearly to accommodate the evolving needs of inquisitive attendees.

Topics include basic and advanced quantitative Doppler hemodynamics, Structural heart disease - state-of-the-art, clinical applications of transesophageal echocardiography, diastology and myopericardial diseases. Special Workshops are offered to facilitate learning of 3D imaging and myocardial mechanics. Unique to 2014 is a workshop on accreditation in collaboration with IAC, Read with the experts – small sessions interpretation for physicians and acquisition for sonographers and board review type of topics

Unique Features: Workshops which encourage one-on-one interaction. Efforts will be made to introduce the clinical applications using new technology, however, there is no hands-on experience provided. Detailed electronic syllabus materials will be provided. There will be liberal use of cases to make specific points. Case based approach to problems will be the major theme

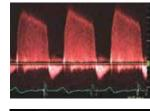
Program Goals:


- Present established and emerging ultrasound imaging modalities and integrate information from these modalities in a cogent manner for point of care decision making
- Present information that thematically focuses on integrated, multidisciplinary approach as an effective way to provide high quality care
- Present recent advances in the diagnosis and treatment of cardiovascular disease to cardiovascular specialists and related health care professionals
- Provide opportunity for interaction among experts and practitioners in question and answer sessions related to daily practice.

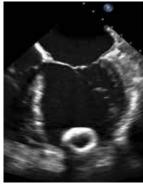
Learning Objectives:

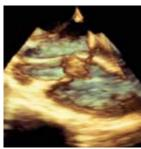
- Incorporate 2D/3D echocardiography/Doppler information in clinical decision-making transforming information to knowledge
- Apply state-of-the-art practice of obtaining myocardial mechanics information for application into clinical practice
- Quantitatively assess Doppler and color flow imaging
- Assess LV function quantitatively (volumes, mass and EF)
- Recognize the usefulness of Doppler for assessing hemodynamics and diastolic function
- Describe the value and limitations of contrast echocardiography
- Summarize the technology, indications and clinical uses of TEE
- · Identify roles of cardiovascular ultrasound for structural heart disease
- Apply ASE/ACC/AHA guidelines for valvular heart disease
- Apply knowledge of 3D echocardiography into clinical practice
- Able to apply for IAC accreditation of the laboratory

correditation in collaboration with IAC, Read with the experts – small ssions interpretation for physicians and acquisition for sonographers and board review type of topics mique Features: Workshops which encourage one-on-one interaction. If or swill be made to introduce the clinical applications using new









Who Should Attend

The program is designed for adult and pediatric cardiologists, cardiovascular surgeons, anesthesiologists, radiologists, nurses, sonographers and fellows in training. Participants should have practical knowledge of echocardiography.

Syllabus

Course materials will be available online to download approximately one week post conference. No paper syllabus will be provided.

Fee

Early registration savings of \$100 in each member category! See the application for details. Your registration fee will be confirmed by email. The registration fee includes tuition, online course syllabus, continental breakfasts, break refreshments, and lunches. The deadline to register in advance is **August 31, 2015**. After this date, individuals must register at the on-site rate

Cancellations

If you wish to cancel your participation in the Sights and Sounds of Echocardiography conference, your registration fee, less a \$150 administrative fee, will be refunded when written notification is received before **August 13, 2015**. No refunds will be made after **August 13, 2015**, or given for no-shows or one day registrations.

In the unlikely event that the program is canceled, course registration fees will be refunded, less a \$150 processing fee; however, neither The School of Medicine, State University of New York at Stony Brook nor MedMeetingsEtc. Ltd. are not responsible for any travel or hotel costs you may incur.

Credit

This activity has been planned and implemented in accordance with the Essential Areas and policies of the Accreditation Council for Continuing Medical Education (ACCME) through the joint providership of The School of Medicine, State University of New York at Stony Brook and MedMeetingsEtc.Ltd.

The School of Medicine, State University of New York at Stony Brook, is accredited by the Accreditation Council for Continuing Medical Education to provide continuing medical education for physicians. The School of Medicine, State University of New York at Stony Brook designates this live activity for a maximum of **22.75** *AMA PRA Category 1 Credits*(s)TM. Physicians should only claim the credit commensurate with the extent of their participation in the activity.

Disclosure Policy:

All those in control of CME content are expected to disclose any relevant financial relationship with a commercial interest (defined as any entity producing, marketing, reselling, or distributing health care goods or services consumed by, or used on, patients) that relates to the content that will be discussed in the educational presentation.

All commercial relationships that create a conflict with the planners, speakers, authors' control of content must be resolved before the educational activity occurs.

Americans with Disabilities Act

Event staff will be glad to assist you with any special needs (i.e., physical, dietary, etc.) Please contact Denise Mezydlo prior to the live event at (414) 649-5616

Educational Grants

This activity is supported in part by unrestricted educational grants from various commercial firms. At the time of printing, a complete list of supporters was not available. Appropriate acknowledgment of support will be provided at the time of the activity.

Lodging

Sheraton New York 811 7th Avenue 53rd Street New York, NY 10019 1-800-325-3535

Sheraton New York is located on 7th Avenue between 52nd and 53rd Streets in midtown Manhattan. Just steps from the excitement of Broadway theaters, prestige of Carnegie Hall



and world-class shopping of Fifth Avenue - our location is the perfect way to immerse yourself in the best that New York has to offer.

To secure your room at the New York Sheraton please 1-800-325-3535 and state that you will be attending the Echo program. The room rate is \$284.00 single/double a night. When you make your reservation, please be sure to ask about any additional fees, early departure fees, or cancellation penalties. The room block is scheduled to be held until August 10, 2015 however, may be sold out before this date. Therefore, we advise you to register for the program and reserve lodging as soon as possible. Or register online: https://www.starwoodmeeting.com/Book/2015CME In the event a guest checks out prior to the guest's reserved checkout date, an early departure fee of \$50 will be charged to that guest's individual account. Guests wishing to avoid this fee must advise hotel at or before check-in of any change in scheduled length of stay.

For further information regarding the area and its attractions, please contact the New York Visitor Bureau at: http://www.nycvisit.com

We encourage participation by all individuals. If you have a disability, advance notification of any special needs will help us better serve you.

Transportation

The best transportation in New York is taxi and subway stations. Parking in New York has an additional cost at each location.

Please Note

Smoking is prohibited in all meeting rooms.

Program Directors

Itzhak Kronzon, MD, FASE, FACC, FACP, FESC, FAHA

Professor of Cardiology Hofstra University Chief, Non-Invasive Cardiac Imaging North Shore LIJ/Lenox Hill Hospital, New York, NY

Bijoy K. Khandheria, MD, FESC, FACP, FAHA, FACC, FASE

Past President, American Society of Echocardiography; Director, Echocardiography Services Aurora, Cardiovascular Services, Aurora St. Luke's Medical Center, Milwaukee, WI. Adjunct Clinical Professor of Medicine, University of Madison School of Medicine and Public Health, Madison, WI

Smadar Kort, MD, FACC, FASE

Governor, American College of Cardiology Downstate New York, President, The NY Cardiological Society, Professor of Medicine, Director of Non-Invasive Cardiac Imaging, Director Echocardiography, Stony Brook University Medical Center, Stony Brook, NY

Roberto M. Lang, MD, FASE, FACC, FESC, FAHA, FRCP

Professor of Medicine, Director, Noninvasive Cardiac İmaging Laboratories, Section of Cardiology, University of Chicago Medicine, Chicago, IL and Past President of the American Society of Echocardiography

Muhamed Saric, MD, PhD, FACC, FASE

Director of Echocardiography Lab, Associate Professor of Medicine, Leon H. Charney Division of Cardiology, New York University Langone Medical Center, New York, NY

Faculty

Suhail Allaqaband M.D., FACC, FSCAI, FCCP

Clinical Associate Professor of Medicine, Aurora Cardiovascular Services, Aurora Health Care, Milwaukee, WI. Director Cardiovascular Disease Fellowship Program

Farooq A. Chaudhry MD, FACP, FACC, FASE, FAHA

Professor of Medicine: Director, Echocardiography Laboratories Associate Director, Mount Sinai Heart Network Icahn School of Medicine at Mount Sinai Zena and Michael A. Wiener Cardiovascular Institute and Marie-Josée and Henry R. Kravis Center for Cardiovascular Health, Mount Sinai Heart, New York, NY

Steven A. Goldstein, MD, FACC

Director, Noninvasive Cardiology, Washington Hospital Center, Washington, DC

Laura S. Johnson, RDCS

Clinical Sonographer, Cardiovascular Ultrasound Imaging and Hemodynamic Laboratory Aurora Health Care, Milwaukee, WI

Christopher J. Kramer, BA, RDCS

Clinical Sonographer, Cardiovascular Ultrasound Imaging and Hemodynamic Laboratory Aurora Health Care, Milwaukee, WI

Gila Perk, MD, FACC, FASE

Associate Director, Echocardiography Laboratory Lenox Hill Interventional Cardiac and Vascular Services, Lenox Hill Hospital, New York, NY

Partho Sengupta, MD, DM, FASE

Associate Professor of Medicine, Zena and Michael A. Wiener Cardiovascular Institute, Marie-Joseé and Henry R. Kravin Center for Cardiovascular Health Senior Facility, Mount Sinai Heart, New York, NY

Daniel Spevack, MD, FASE, FACC

Director, Noninvasive Cardiology, Montefiore Medical Center - Moses Campus, Associate Professor of Medicine - Albert Einstein College of Medicine

A. Jamil Tajik, MD, FACC, FAHA

Aurora Health Care, Consulting Cardiologist, Aurora St. Luke's Medical Center, President, Aurora Cardiovascular Services, Aurora Health Care, Milwaukee, WI. Professor Emeritus, Thomas J. Watson, Jr., Professor of Medicine, Mayo Clinic, Rochester, MN; Associate Program Director, Cardiovascular Disease Fellowship

Matt M. Umland RDCS, FASE

Echocardiography Quality Coordinator, Advanced Clinical and Research Sonographer, Cardiovascular Ultrasound Imaging and Hemodynamic Laboratory Aurora Health Care, Milwaukee, WI

Speakers and topics subject to change without notice.

PROGRAM SCHEDULE

Sights & Sounds of Echocardiography

In the Heart of the Big Apple

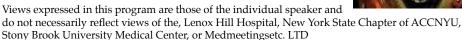
All sessions will be held at the New York

Sheraton Hotel,

811 7th Avenue 53rd Street

New York, NY 10019

Telephone: 1-800-325-3535



Thursday, September 10, 2015

12:00 p.m. Registration

12:45 p.m. Welcome & Introduction to Course

Itzhak Kronzon, MD and Bijoy Khandheria, MD

Hemodynamics: Cases/Computer

This session is designed for sonographers, students of cardiovascular ultrasound, and fellows in training

Presiding Matt Umland RDCS

3:00 p.m. Calculating Aortic Valve Hemodynamics using cases/computer

Muhamed Saric, MD

3:30 p.m. Basic Measurements prior to TAVR

Chris Kramer, RDCS

4:00 p.m. Calculating Mitral Valve Hemodynamics using cases/computer

Daniel Spevack, MD

4:30 p.m. **Diastolic Function: 101**

Muhamed Saric, MD

5:00 p.m. **Myocardial Mechanics: 101**

Laura Johnson, RDCS

5.30 p.m. **Question and Answer**

5:45 p.m. Adjourn

Friday, September 11, 2015

6:30 a.m. Continental Breakfast - Visit Exhibits

7:15 a.m. Rise and Shine. Unforgettable cases

Drs. Gila Perk, Daniel Spevack, and Smadar Kort



Structural Heart Disease: 2015

8:00 a.m. Aortic Stenosis: diminishing role of operation? ACC/AHA guidelines say A. Jamil Tajik, MD 8:15 a.m. TAVR: State of the Art 2015. Indications, Contraindications: Illustrative examples Suhail Allagaband, MD 8:30 a.m. What went wrong here? You mean you went ahead with TAVR? Illustrative examples Drs. Bijoy Khandheria and Steven Goldstein 9:00 a.m. Cases to demonstrate 2D, 3D evaluation of Mitral Valve Disease Roberto Lang, MD 9:15 a.m. The Golden Moment of Operation in Degenerative Mitral Valve Disease. ACC/AHA guidelines A Jamil Tajik, MD 9:30 a.m. Percutaneous Mitral Valve: Are we there? Mitra clip is an alternative? Suhail Allagaband, MD 9:45 a.m. Case Studies Is this suitable for mitral repair? Roberto Lang, MD Parachute mitral valve Smadar Kort, MD Perforation of the mitral valve Gila Perk, MD 10:00 a.m. Cases to illustrate Low output, Low gradient AS Low gradient, normal LVEF AS Itzhak Kronzon, MD 10:15 a.m. Tricuspid valve abnormalities: Case studies Steve Goldstein, MD 10:30 a.m. Added value of 3D in tricuspid valve disease Roberto Lang, MD 10:45 a.m. Ouestion and Answer Roberto Lang, MD

Break - Visit Exhibits

11:00 a.m.

11:30 p.m. Read with the Experts

Presenting Matt Umland RDCS and Chris Kramer, RDCS

Experts Drs. A. Jamil Tajik, Steven Goldstein, and Itzhak Kronzon

1:00 p.m. Lunch - Visit Exhibits

2:00 p.m. Evaluation of a patient with prosthetic valve using cases

Muhamed Saric, MD

2:15 p.m. Case Studies

Obstructed prosthetic valve

Smadar Kort, MD

Vegetation on the prosthetic valve

Muhamed Saric, MD

Abscess, Pseudoaneurysm

Steven Goldstein, MD

Multivalvular Involvement, MAIF perforation

Bijoy Khandheria, MD

Kissing vegetation *Roberto Lang, MD*

3:15 p.m. Simultaneous Sessions

Case studies in Interventional Echocardiography for MD

Drs. Itzhak Kronzon

• Imaging in Structural Heart disease

Case studies, technical tips for Sonographers

Matt Umland RDCS, Chris Kramer RDCS, and Laura Johnson, RDCS

• Diastolic function, Strain, Advanced Hemodynamics

5:15 p.m. Adjourn

Saturday, September 12, 2015

7:00 a.m. Continental Breakfast - Visit Exhibits

Heart Failure Transplant

Presiding Muhamed Saric, MD

8:00 a.m.	Illustrative cases to demonstrate role of echocardiography in heart failure <i>Roberto Lang, MD</i>
8:15 a.m.	Normal and Abnormal LVAD: Illustrative example <i>Chris Kramer, RDCS</i>
8:30 a.m.	Non traditional causes of heart failure, Sarcoid, Amyloid, and Hemochromatosis <i>Muhamed Saric, MD</i>
8:45 a.m.	Cases demonstrating echocardiography in cardiac transplantation Smadar Kort, MD
9:00 a.m.	Case example illustrating step by step evaluation of patient with HFrEF Farooq Chaudhry, MD
9:15 a.m.	Case example demonstrating evaluation of HFpEF Steve Goldstein, MD
9:30 a.m.	Stress Cardiomyopathy: Illustrative examples of variants <i>Bijoy Khandheria</i> , <i>MD</i>
10:00 a.m.	Break - Visit Exhibits
Coronary Arte	Break - Visit Exhibits ry Disease, Adult with Congenital Heart Disease Chaudhry, MD
Coronary Arte	ry Disease, Adult with Congenital Heart Disease
Coronary Arte Presiding Faroot	ry Disease, Adult with Congenital Heart Disease Grandhry, MD Exercise Echocardiography, Read with me these 5 cases
Coronary Arte Presiding Farood 10:30 a.m.	ry Disease, Adult with Congenital Heart Disease of Chaudhry, MD Exercise Echocardiography, Read with me these 5 cases Farooq Chaudhry, MD 5 most common complications of Myocardial Infarction – case examples
Coronary Arte Presiding Farood 10:30 a.m. 11:00 a.m.	ry Disease, Adult with Congenital Heart Disease G Chaudhry, MD Exercise Echocardiography, Read with me these 5 cases Farooq Chaudhry, MD 5 most common complications of Myocardial Infarction – case examples Smadar Kort, MD Common congenital malformations encountered by Adult Cardiologists: See, recognize and diagnose

2:00 p.m.	Case studies in LV Non Compaction Bijoy Khandheria, MD			
2:15 p.m.	Cardiac Tamponade: Fat or fluid? Illustrative cases <i>Chris Kramer, RDCS</i>			
2:30 p.m.	Constrictive Pericarditis, slam dunk and not so easy: Cases to highlight each <i>Partho Sengupta, MD</i>			
2:45 p.m.	HCM and its variants: Feast your eyes on these cases <i>Steve Goldstein, MD</i>			
3:00p.m.	Looks like a duck, quacks like a duck, but it is not a duck <i>Bijoy Khandheria</i> , <i>MD</i>			
3:15 p.m.	Cardio Oncology: Guidelines Bijoy Khandheria, MD			
3:30 pm	My most challenging case: Smadar Kort, MD Steve Goldstein, MD Itzhak Kronzon, MD			
4:00 pm	Echo Quiz Presenters: Matt Umland RDCS and Chris Kramer, RDCS Arbitrators: Drs. Muhamed Saric, MD, Bijoy Khandheria, MD and Steve Goldstein, MD			
5:30 p.m.	Adjourn			
Sunday, September 13, 2015				
7:00 a.m.	Continental Breakfast			
8:00 a.m.	Workshops Myocardial Mechanics, Basic to Advanced Chris Kramer, RDCS and Partho Sengupta, MD			
9:30 am	3D Imaging Matt Umland RDCS and Roberto Lang, MD			
11:00 a.m.	Right Ventricle, Pulmonary Hypertension Laura Johnson, RDCS and Bijoy Khandheria, MD			
11:45 p.m.	Course Evaluation, Adjourn			

REGISTRATION FORM

Sights & Sounds of Echocardiography September 10-13, 2015

Mail Form and Payment To: MedMeetingsEtc, Ltd. ATTN: Denise Mezydlo

2801 W Kinnickinnic River Parkway, Ste 175

Milwaukee, WI 53215

Phone or Fax Application to:

Telephone: 414-649-5616 Fax: 414-385-7158

E-mail: denise@medmeetingsetc.com

Online Registration: www.echo-conference.com

Online, fax, phone, or mail your registration. (Please print or type all information. You may duplicate this form for multiple registrations.)

Name			
Institution			
Credentials \square MD \square DO \square Ph	D □ RN □ RCS □ RDCS □ Other _		
E-mail Address	registration including your confirmation v		
All correspondence regarding your	registration including your confirmation v	vill be sent to this email address.)	
Preferred mailing address:	CL L /DV		
city	State/PV		
ZIP / Postal Code	Country FAX ()		
If you need disability accommod	ations, please check here and advise us of y	our needs at least two weeks before	
he program.	autorio, preuse erietavitere una un rise us or j	our needs at least two weeks before	
r8			
Special Dietary Request: □Kosher	r Vegetarian (no meat) □Vegetarian (chio		
Payment Received:	Early Registration received On or before Aug 31	Registration received	
•	On or before Aug 31	after Aug 31	
State Chapter of NY ACC, ASE	□ \$650	□ \$750	
Nonmember Physician	□ \$950	□ \$1050	
Fellow in Training, Resident, Nurse,	Sonographer □ \$200	□ \$300	
Emeritus Staff	□ \$400	□ \$500	
business card, or a letter written on One-Day Fee (please check the one da □Thursday □ Friday □ Saturday □ Si	regory are required to submit with the reg n official letterhead and signed by a depa ny you plan on attending)	rtment supervisor verifying status d given)	
conference)	Total Payment \$		
□ Check (payable to <i>Medmeetings</i>	ust accompany application. s, Etc.) in U.S. dollars drawn on a U.S. ba erCard ¬AMEX ¬Discover Ex		
Cardholder's Name	Cardholder's Signature		
Card Number	3 or 4 Digit Sec	curity Code	
Tradit Card Address if Different	From Above		
ciedit Card Address ii Dillefellt	TIOH ADOVE		



Sights and Sounds of Echocardiography in the Heart of the Big Apple

Sonographer and Physician Credits!

22.75 CME Credits

September 10-13, 2015

SONOGRAPHERS AND FELLOWS IN TRAINING

Presented At:

Sheraton New York 811 7th Avenue 53rd Street New York, NY 10019

Jointly Provided By:

1-800-325-3535

The School of Medicine, State University of New York at Stony Brook and MedMeetingsEtc, Ltd

In Cooperation With:

Aurora Cardiovascular Services, Milwaukee, WI
Lenox Hills Hospital, New York, NY
New York State Chapter, American College of Cardiology

Med Meetings Etc., Ltd

2801 W. Kinnickinnic River Parkway Suite 175 Milwaukee, WI 53215

PRSRT STD U.S. POSTAGE MILWAUKEE, WI PERMIT NO. 3808